



Policy code	CPP_TR_SCSS_0120
Date	January, 2020
Purpose	To ensure a consistent procedural approach to the skin closure – Steri-Strip™.
Scope	Applies to Queensland Ambulance Service (QAS) clinical staff.
Health care setting	Pre-hospital assessment and treatment.
Population	Applies to all ages unless stated otherwise.
Source of funding	Internal – 100%
Author	Clinical Quality & Patient Safety Unit, QAS
Review date	January, 2023
Information security	UNCLASSIFIED – Queensland Government Information Security Classification Framework.
URL	https://ambulance.qld.gov.au/clinical.html

While the QAS has attempted to contact all copyright owners, this has not always been possible. The QAS would welcome notification from any copyright holder who has been omitted or incorrectly acknowledged.

All feedback and suggestions are welcome. Please forward to: Clinical.Guidelines@ambulance.qld.gov.au

Disclaimer

The Digital Clinical Practice Manual is expressly intended for use by QAS paramedics when performing duties and delivering ambulance services for, and on behalf of, the QAS.

The QAS disclaims, to the maximum extent permitted by law, all responsibility and all liability (including without limitation, liability in negligence) for all expenses, losses, damages and costs incurred for any reason associated with the use of this manual, including the materials within or referred to throughout this document being in any way inaccurate, out of context, incomplete or unavailable.

© State of Queensland (Queensland Ambulance Service) 2020.



This work is licensed under the Creative Commons Attribution-NonCommercial-NoDerivatives V4.0 International License

You are free to copy and communicate the work in its current form for non-commercial purposes, as long as you attribute the State of Queensland, Queensland Ambulance Service and comply with the licence terms. If you alter the work, you may not share or distribute the modified work. To view a copy of this license, visit http://creativecommons.org/licenses/by-nc-nd/4.o/deed.en

For copyright permissions beyond the scope of this license please contact: Clinical.Guidelines@ambulance.qld.gov.au

Skin closure – Steri-Strip™

January, 2020

3M[™] Steri-Strip[™] reinforced skin closures are sterile, hypoallergenic adhesive strips used to approximate wound edges in uncomplicated acute lacerations.

Studies have shown that Steri-Strip™ Skin Closures are associated with a lower infection rate than those closed with invasive sutures or staples.[1]



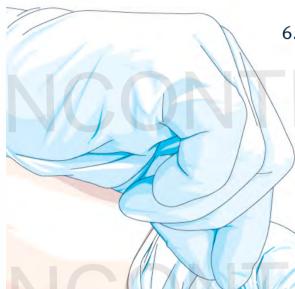
- Uncontaminated simple lacerations with the following criteria:
 - ≤ 2 cm in length; AND
 - Easily apposed wound edges.

- Deeper wounds unable to be easily approximated.
- Wounds on mucosal surfaces or mucocutaneous junctions
- Wounds under tension
- Wounds on mobile parts of the body (e.g. joints)

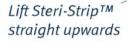
- Wound dehiscence
- Infection
- Cosmetic (e.g. scarring)

Procedure – Skin closure – Steri-Strip™


- 1. Apply required infection control measures (refer to QAS Infection Control Framework).
- 2. Inspect the wound and confirm suitability for Steri-Strip™ application.
- 3. Thoroughly clean the wound using sodium chloride 0.9%.
- 4. Remove excess moisture with a sterile gauze/combine.
- Open the Steri-Strip[™] peel-pouch and remove the upper package tab to access the Steri-Strip [™] skin closures.



6. Grasp the end of a Steri-Strip™ with a gloved hand or forceps and lift straight upwards (90° angle). Steri-Strip™ skin closures lifted at a lesser angle, or directly back on themselves may "curl", complicating the handling.



- 7. Commencing at the centre of the wound, apply the Steri-Strip™ skin closures to approximate the wound edges.
- 8. Approximate the remaining length of the wound by applying Steri-Strip™ skin closures approximately 3 mm apart.



- 9. Apply appropriate dressing.
- 10. Provide the patient with a copy of the *QAS Wound Care Information* sheet. Explain all information and answer any questions asked by the patient.

Additional information

- The use of medical gloves is not a substitute for hand hygiene.
 Hand hygiene should be performed before donning and doffing medical gloves and immediately before and after any procedure.
- Eye protection must be worn by all clinicians. The potential of blood and body fluids exposure (especially in the face and eyes) during this procedure is HIGH.
- If required, Steri-Strip[™] skin closures may be cut and reduced in length.
- If edges aren't adequately apposed, remove Steri-Strip™ skin closure (by peeling each side over the wound) and repeat the application procedure.